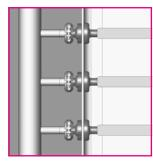


# Vacuum drying ovens VT

For standard drying processes



Vacuum tight feedthroughs for the connection nozzle of the heated inserts in the backwall of the vacuum chamber. The inserts and the distributor tube for the heating media are removable. For many years now VT vacuum drying ovens have proven themselves. The shelves/heated inserts of these standard vacuum drying ovens are removable.

#### **Technical data**

Temperature: max. 200 °C Heating: hot water, thermal oil, electric Shelf area: 1 to 20 m<sup>2</sup> Materials: high-grade stainless steels Surfaces: ground and polished, electropolishing on request

The heating medium flows in both directions vacuum tight through the rear chamber wall.

# Standard vacuum drying ovens VT Inner dimensions

Туре	Inserts			Chamber height	Shelf area
	Width (mm)	Depth (mm)	Pcs.	C (mm)	(m²)
VT 650-650-550-3	650	650	3	550	1.26
VT 650-650-850-5	650	650	5	850	2.10
VT 850-950-850-5	850	950	5	850	4.00
VT 850-950-1150-6	850	950	6	1,150	4.80
VT 850-950-1750-10	850	950	10	1,750	8.00

### Options

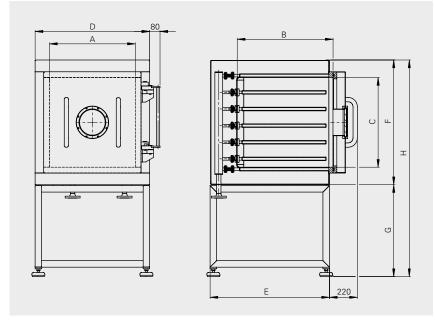
- Heating of the side walls, rear wall, floor and ceiling
- The interior can be designed without shelves for unrestricted use
- Pass-through version with lock function between gray and clean rooms
- Different door types, e.g. sliding or lifting door
- Design suitable for installation and operation in explosion-hazardous environments (ATEX)

Also available with larger shelves and higher temperatures.

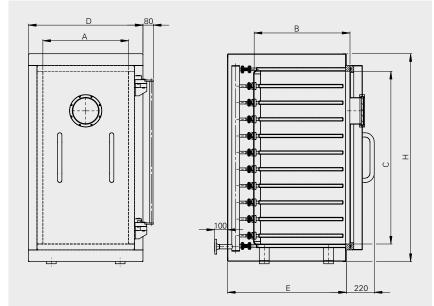




#### Dimensions of vacuum drying oven VT with base frame



#### Dimensions of vacuum drying oven VT without base frame



#### **Outer dimensions (mm)**

VT with base frame Width: D = A + 230Depth: E = B + 155Height: F = C + 280Height: G = max. 700Height: H = max. 1,800

## VT without base frame Width: D = A + 230Depth: E = B + 215

Height: F = C + 280

**Usable inner dimensions** of vacuum chambers

Usable width (mm)								
650	750	850	950	1,050				
Usable depth (mm)								
650	750	850	950	1,050				
Chamber	Standard	Usable	Max					
height C	number of	shelf heig	ht num	ber of				
(mm)	inserts	(mm)	inse	rts				
550	3	~130		5				
650	-	-	6					
750	-	-	7					
850	5	~130	8					
950	-	-	9					
1,050	-	-	10					
1,150	6	~150	11					
1,250	-	-	12					
1,350	-	-	13					
1,450	8	~145	14					
1,550	-	-	15					
1,650	-	-	16					
1,750	10	~140	17					
1,850	-	-	18					
1,950	-	-	1	9				

Further dimensions on request.

#### Options

The specifications and illustrations on this page are merely intended as a guide to possible configurations of your individual vacuum drying oven.

Enquire for other versions with features extending beyond the standard, e.g. doublechamber or reach-through version between gray room and clean room.

#### **Inner dimensions (mm)**

Width: A = usable width +  $10/+60^*$ Depth: B = usable depth + 135

\* Distance between shelf area and side wall (optional)

#### **PINK GmbH** Thermosysteme

Am Kessler 6 97877 Wertheim Germany T +49(0)9342 919-0 F+49(0)9342919-111 thermosysteme@pink.de www.pink.de